PA ALICE® Overview- State Senate District 48

2018 Point-In-Time Data

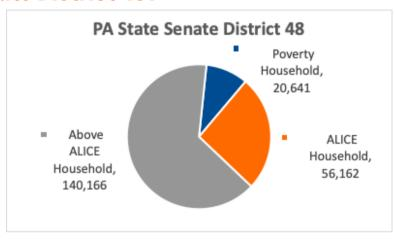
Number of Households: 216,969 Households in Poverty: 9% (state average: 12%)

ALICE Households: 26% (state average: 27%)

Who is ALICE in State Senate District 48?

United Way of Pennsylvania launched a statewide data project, The ALICE Report, which provides a comprehensive measure of financial hardship across our state. ALICE stands for Asset Limited, Income Constrained, Employed.

ALICE households work each day and earn more than the Federal Poverty Level, but struggle to meet a conservative household budget in relation to the basic cost of living for the district.



ALICE Struggling in Senate District 48

ALICE and poverty-level households struggle to afford basic needs. The Federal Poverty Level is not a realistic measure of financial hardship as it has not been updated since 1974 to consider the rising costs of living. ALICE households are working households. They have jobs, pay taxes, and provide services that are vital to the Pennsylvania economy. ALICE Workers primarily hold jobs in occupations that build and repair our infrastructure and educate and care for the workforce.

MUNICIPALITY	Households	%ALICE + Poverty
CORNWALL BOROUGH	1,775	17%
LEBANON CITY	9,943	61%
MOUNT GRETNA BOROUGH	102	5%
NORTH CORNWALL TWP	2,915	30%
NORTH LONDONDERRY TWP	3,524	24%
PALMYRA BOROUGH	3,474	48%
SOUTH ANNVILLE TWP	1,070	33%
SOUTH LONDONDERRY TWP	2,859	29%
WEST CORNWALL TWP	841	29%
ANNVILLE TWP	1,496	46%
BETHEL TWP	1,932	32%
CLEONA BOROUGH	889	33%
HEIDELBERG TWP	1,499	27%
JACKSON TWP	3,434	31%
JONESTOWN BOROUGH	666	27%
MILLCREEK TWP	1,311	27%
MYERSTOWN BOROUGH	1,261	48%
NORTH LEBANON TWP	4,551	31%
RICHLAND BOROUGH	607	29%
SOUTH LEBANON TWP	3,522	30%
SWATARA TWP	1,910	39%
UNION TWP	1,173	36%
WEST LEBANON TWP	386	32%
EAST HANOVER TWP	1,162	32%

MUNICIPALITY	Households	%ALICE + Poverty
NORTH ANNVILLE TWP	968	28%
CONEWAGO TWP	3,053	34%
EAST MANCHESTER TWP	2,709	15%
MANCHESTER BOROUGH	1,253	29%
MOUNT WOLF BOROUGH	663	27%
SPRINGETTSBURY TWP	9,461	31%
YORK HAVEN BOROUGH	280	54%
GOLDSBORO BOROUGH	371	29%
LEWISBERRY BOROUGH	184	41%
NEWBERRY TWP	6,309	27%
SPRINGETTSBURY TWP	9,461	31%
LONDONDERRY TWP	2,177	33%
HIGHSPIRE BOROUGH	1,111	59%
PAXTANG BOROUGH	690	30%
STEELTON BOROUGH	2,065	57%
SWATARA TWP	9,287	39%
SWATARA TWP	9,287	39%
CONEWAGO TWP	1,091	20%
LOWER SWATARA TWP	3,493	33%
MIDDLETOWN BOROUGH	3,736	52%
ROYALTON BOROUGH	490	38%
STEELTON BOROUGH	2,065	57%
SWATARA TWP	9,287	39%





Survival Vs. Stability Budget of Dauphin, Lebanon, & York Counties

The Household Survival Budget reflects the bare minimum that a household needs to live and work today. It does not include savings for emergencies or future goals like college. In 2018, costs were well above the Federal Poverty Level of \$12,140 for a single adult and \$25,100 for a family of four. Family of four costs increased by 39 percent statewide from 2010 to 2018, compared to 15 percent inflation nationally.

The Household Stability Budget measures how much income is needed to support and sustain an economically viable household, including both a 10% savings plan and the cost of employer-sponsored health insurance. A moderate increase in quality of life that includes safer and reliable housing, reliable transportation, and reasonable luxuries such as in home internet and one meal out per month.

2018 ALICE Household Survival Budget				
	Single Adult	2 Adults, 2		
	Ŭ	Childcare		
Dauphin County				
Monthly Total	\$26,436	\$77,820		
Annual Total	\$2,203	\$6,485		
Hourly Wage	\$13.22	\$38.91		
Lebanon County				
Monthly Total	\$26,436	\$77,820		
Annual Total	\$2,203	\$6,485		
Hourly Wage	\$13.22	\$38.91		
York County				
Monthly Total	\$23,184	\$69,888		
Annual Total	\$1,932	\$5,824		
Hourly Wage	\$11.59	\$34.94		

2018 ALICE Household Stability Budget				
	Single Adult	2 Adults, 2 Childcare		
Dauphin County				
Monthly Total	\$49,800	\$123,300		
Annual Total	\$4,150	\$10,275		
Hourly Wage	\$24.90	\$61.65		
Lebanon County				
Monthly Total	\$42,276	\$115,944		
Annual Total	\$3,523	\$9,662		
Hourly Wage	\$21.14	\$57.97		
York County				
Monthly Total	\$43,704	\$121,104		
Annual Total	\$3,642	\$10,092		
Hourly Wage	\$21.85	\$60.55		

To learn more about ALICE and live the ALICE experience, visit our website www.uwp.org/ALICE

Kristen Rotz

President United Way of Pennsylvania (717) 238-7365 x 201 krotz@uwp.org

Phil Falvo

Director of Public Policy United Way of Pennsylvania (717) 238-7365 x 203 phil@uwp.org

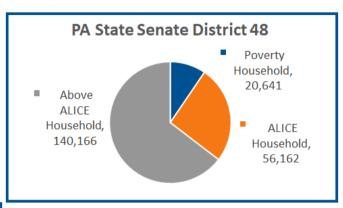
Rebecca O'Shea

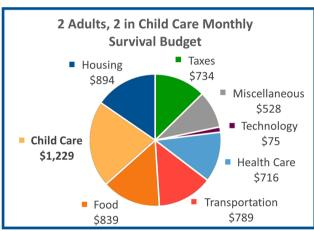
Advocacy Coordinator United Way of Pennsylvania (717) 238-7365 x 204 roshea@uwp.org

PA ALICE® & Early Learning- State Senate District 48

Who is ALICE in State Senate District 48?

ALICE stands for Asset Limited. Income Constrained, Employed. United Way of PA's ALICE report provides a comprehensive measure of financial hardship for working families across PA. ALICE households work each day and earn more than the Federal Poverty Level, but struggle to meet a conservative household budget. In Pennsylvania, 35% of families with children are ALICE.





Child care for a family with two children is a family's greatest expense and accounts for 21% of a household survival budget, which is well above the affordability threshold established by the U.S. Department of Health and Human Services.

Increasing access to affordable, publiclyfunded, high quality child care and pre-k is essential for Pennsylvania's hard-working ALICE families and their journey to achieve financial stability.

High-Quality Child Care and Pre-K in Senate District 48

ONLY **48%** of Child Care Works (CCW) children under 5 years are in high-quality programs

... and ONLY **47**% of CCW infants and toddlers are in high-quality programs

of eligible children DO NOT **78%** have access to High-Quality, **Publicly Funded Pre-K**

of Child Care capacity in 50% this district meets High-**Quality standards**









High Quality Child Care



Increases Employment & Tax Revenue



Higher Earning Potential for Parents



Healthy Development



Increases Job Retention & Productivity



Improves Math and Language Ability



Reduces Grade Repetition

High Quality Pre-K



Reduces Grade Repetition



Reduces Special Ed Placements



Decreases Crime & Incarceration



Increases Graduation Rates



Preserves Taxpayer Dollars



Stronger Economy

We urge policymakers to further increase the stability, supply, and quality of care for Pennsylvania children from birth to 5 years of age.

State leaders need to take action NOW and SAVE early learning!

Strengthen early childhood education to support working families by increasing state and federal funds for child care and pre-k

Protect child care providers and ensure confidence in Pennsylvania's early care and education system during recovery

Improve investments in accessible high quality early education and support today's kids for tomorrow's future

Kristen Rotz

President United Way of Pennsylvania (717) 238-7365 x 201 krotz@uwp.org

Phil Falvo

Director of Public Policy United Way of Pennsylvania (717) 238-7365 x 203 phil@uwp.org

Rebecca O'Shea

Advocacy Coordinator United Way of Pennsylvania (717) 238-7365 x 204 roshea@uwp.org